# **661** ACCU-PRO AT/MT BEDKNIFE GRINDER

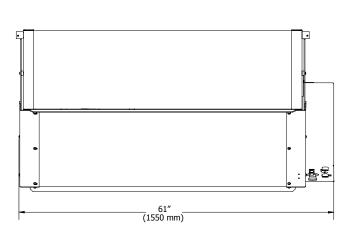


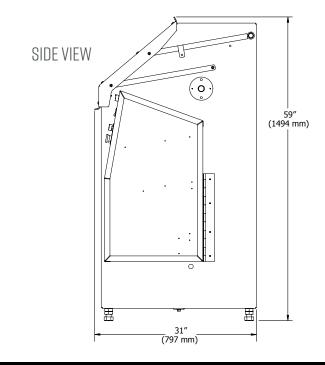


FEATURES	AT	MT
MOUNTING SYSTEM	PERMANENT MAGNETS WITH SUPPORTS	PERMANENT MAGNETS WITH SUPPORTS
ADJUSTABLE FLOOD COOLANT	<b>~</b>	<b>~</b>
QUICK RETRACTABLE SETUP GAUGE	<b>~</b>	<b>~</b>
GRIND ANGLE	MANUAL WITH DECAL	MANUAL WITH DECAL
INTEGRATED DIAMOND DRESSER	<b>~</b>	<b>~</b>
HEIGHT ADJUSTABLE GRINDING HEAD	<b>~</b>	<b>~</b>
VARIABLE SPEED BELT DRIVE TRAVERSE SYSTEM	<b>~</b>	Х
AUTOMATIC MODE - WITH POWERED INFEED	Х	Х
OPTIONAL EQUIPMENT		
BORAZON WHEEL	OPTIONAL	OPTIONAL
BELLOWS KIT	Х	Х
FLOOD COOLANT ADDITIVE (ORDER WHEN NEEDED)	<b>~</b>	<b>~</b>

### DIMENSIONS:

TOP VIEW







12019 FOLEY COMPANY. ALL RIGHTS RESERVED. PN3730171 - LU1007201

FOLEYCO.COM | 800.225.9810 PRECISION AT PLAY

## **661** ACCU-PRO AT/MT BEDKNIFE GRINDER



**EASY ANGLE POSITIONS** 



MAGNETIC MOUNTING SYSTEM



PRECISION GRINDING HEAD




INTEGRATED FLOOD COOLANT SYSTEM



BELT DRIVE TRAVERSE SYSTEM ON AT



**BUILT-IN DIAMOND DRESSER** 



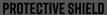
**ACCESSIBLE CONTROL PANEL** 



INTERLOCK DOOR SAFETY SWITCH



ALL THE FEATURES YOU NEED WITHOUT BREAKING THE BUDGET





#### **BEDKNIFE SUPPORT TOOLING**

USES PERMANENT MAGNET TO SECURE THE BEDKNIFE.

#### **FULL FEATURED GRINDING HEAD DESIGN**

661ACCU-PRO

ALLOWS FOR INCREMENTAL INFEEDS OF .001" (.025 MM) AS THE RIGID CARRIAGE MAKES GRINDING SMOOTH AND PRECISE

#### **AUTO-TRAVERSE FUNCTION ON 661 AT**

TO TRAVERSE THE GRINDING HEAD AUTOMATICALLY DOWN THE LENGTH OF THE BEDKNIFE ON TWO PRECISION RAILS.

FOLEYCO.COM 800.225.9810 PRECISION AT PLAY